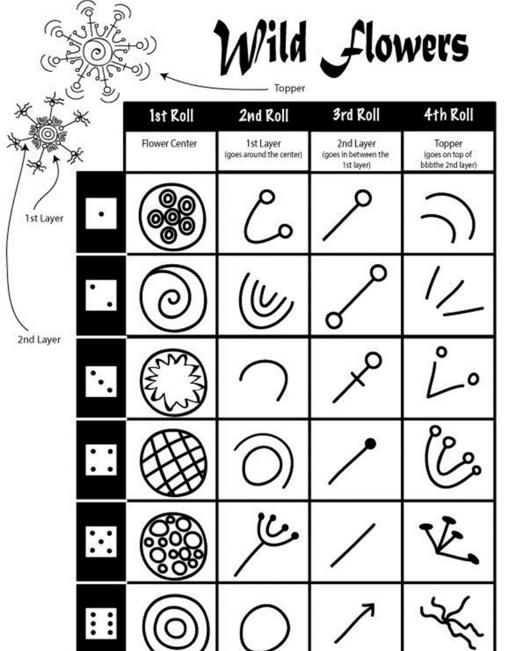
art activity: week of May 11th

Kindergarten

Let's use the art element of LINE we learned about to draw spring flowers. Hopefully, it will bring us some warmer weather!



- Watch the video(s)and draw a beautiful field of spring wildflowers. You can use the Roll-A-Dice PDF.
- Take a picture of you & your finished artwork (if you'd like to share...)
- Upload the picture in Seesaw to Mrs. Wolcott using the Seesaw inbox ("Message"). You can email it to me too if that is easier. lwolcott@northallegheny.org




www.expressivemonkey.com

Video Directions:

CLICK the photo to view Mrs. Jaecks' How-to-Draw Wildflowers





Don't forget to add some COLOR to your flowers!

Thank you Mrs. Jaecks for the wonderful video!



More Flower Examples






CLICK on the image to learn another way to draw flowers from Kitchen Table Classroom

Upload your finished



drawing to: Seesaw Messages



Can't wait to see what you create!

Next week: We will be drawing Comic Strips... start thinking of ideas.